

www.training.fscj.edu



DATA METRICS

REPORT: PROFESSIONAL DEVELOPMENT

2021-22 FISCAL YEAR

Office of Training and Organizational Development



REPORT OUTLINE

INTRODUCTION	3
PROFESSIONAL LEARNING PARTICIPATION	4
FSCJ EMPLOYEE CERTIFICATE PROGRAM GRADUATES	5
CERTIFICATE COMPLETION THROUGH EXTERNAL PARTNERSHIPS	6
EVENT PARTICIPATION	7
CRRSA PROFESSIONAL DEVELOPMENT PROGRAM	8
FACULTY TRAVEL THROUGH THE ACADEMY	10
1% SALARY AWARDED	11
TOD WEBSITE TRAFFIC	12
CONTACT US	13



INTRODUCTION



Our aim is to engineer new and exciting ways for all College employees to enhance their career path and personal enrichment through one central access point.

Through competency-based training and professional development, we gain the ability to hone the knowledge and skills necessary to perform assigned duties and responsibilities, while also forwarding the mission, vision, and values of our College.



It is our responsibility to ensure all faculty and staff have the resources necessary to cultivate an environment of growth, optimism, and empathy. Our professional developmental opportunities will continue to expand in the areas of building student rapport, motivating and fostering student engagement, creating a positive classroom environment, and looking at ways all faculty and staff can serve as stewards of our students' success.



PROFESSIONAL LEARNING PARTICIPATION.

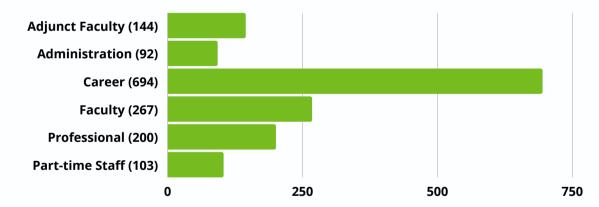
471

Total Courses Offered

32,373

Completions

Unique Participants (1500)



44,042.5

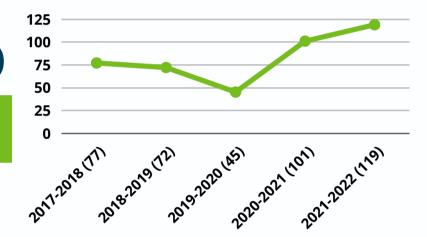
of PD
Hours
Completed



FSCJ EMPLOYEE CERTIFICATE PROGRAM GRADUATES

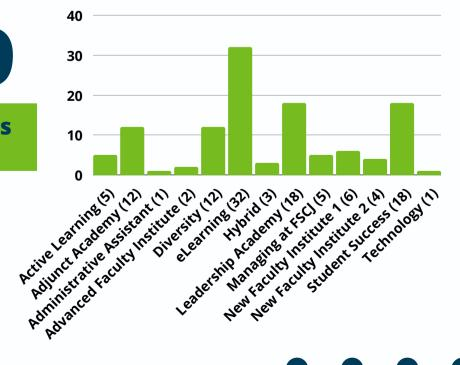
18%

Growth Rate

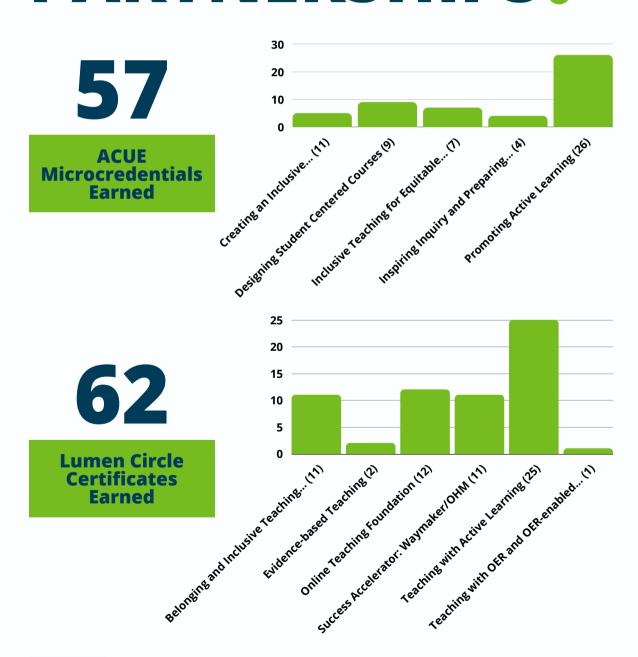


119

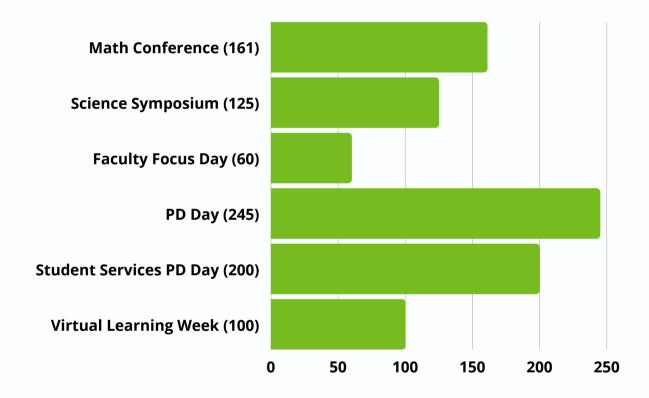
Certificates Earned



CERTIFICATE COMPLETION THROUGH EXTERNAL PARTNERSHIPS



EVENT PARTICIPATION.

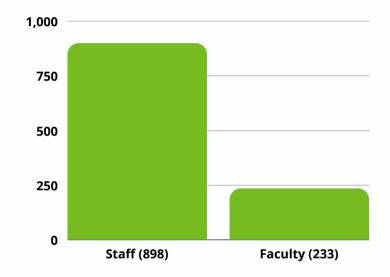




CRRSA PROFESSIONAL DEVELOPMENT PROGRAM

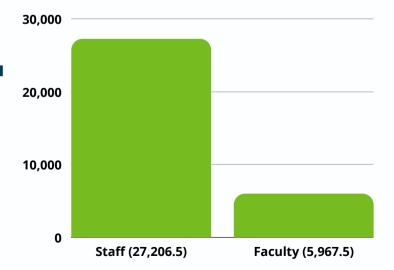
1,131

Total Full-time Participants



33,174

Total Hours Earned



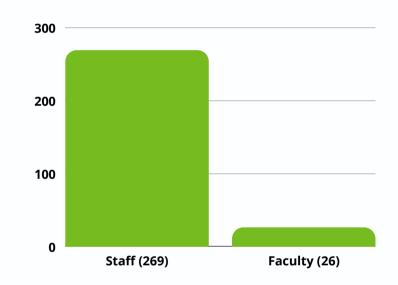


CRRSA PROFESSIONAL DEVELOPMENT PROGRAM

(Continued)

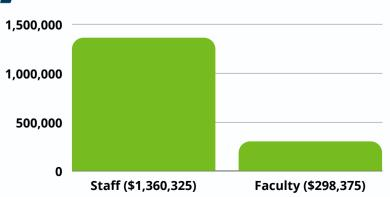
295

Total
Participants That
Earned
All 40 Hours



\$1,658,700

Total Funds Earned

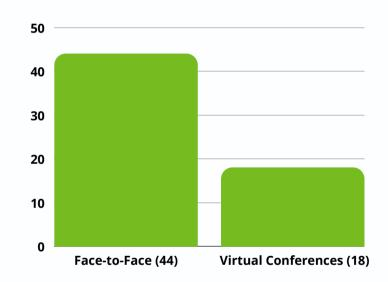




FACULTY TRAVEL THROUGH THE ACADEMY

62

Faculty Requests for Travel Were Approved



\$43,960.96

Total Monies Granted



1% INCENTIVE AWARDED •

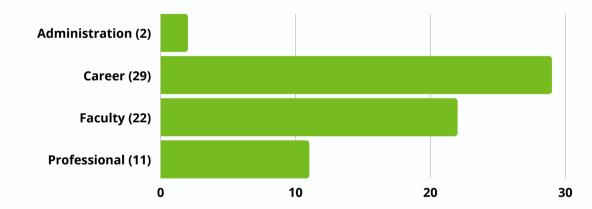
64

Awardees

\$508

Annually Per Employee

Awardees



\$32,502

Annual Total



TOD WEBSITE TRAFFIC (TRAINING.FSCJ.EDU)

- The highest trafficked page was our CRRSA Professional Development page
- The Professional Development page was our 2nd highest
- The Certificate Program Page page was our 3rd highest

44,033

Total Visits



Questions, concerns, feedback, or suggestions? We'd love to hear from you. Please reach out to us and send an email to:

hrtraining@fscj.edu

