

Data Metrics: Professional Learning

2023-2024 Fiscal Year

Office of Training and Organizational Development

hrtraining@fscj.edu







Table of Contents

- About Us 1
- Total Courses Offered 2
- FSCJ Micro-Credentialing 3
- FSCJ Certificate Program Graduates 4
- Total Badges Issued by the Center 4 Credentialing Excellence 5
 - Event Participation 6
 - Faculty Travel Through the Academy 7
 - 1% Salary Incentive Awarded 8
 - Website Traffic 9



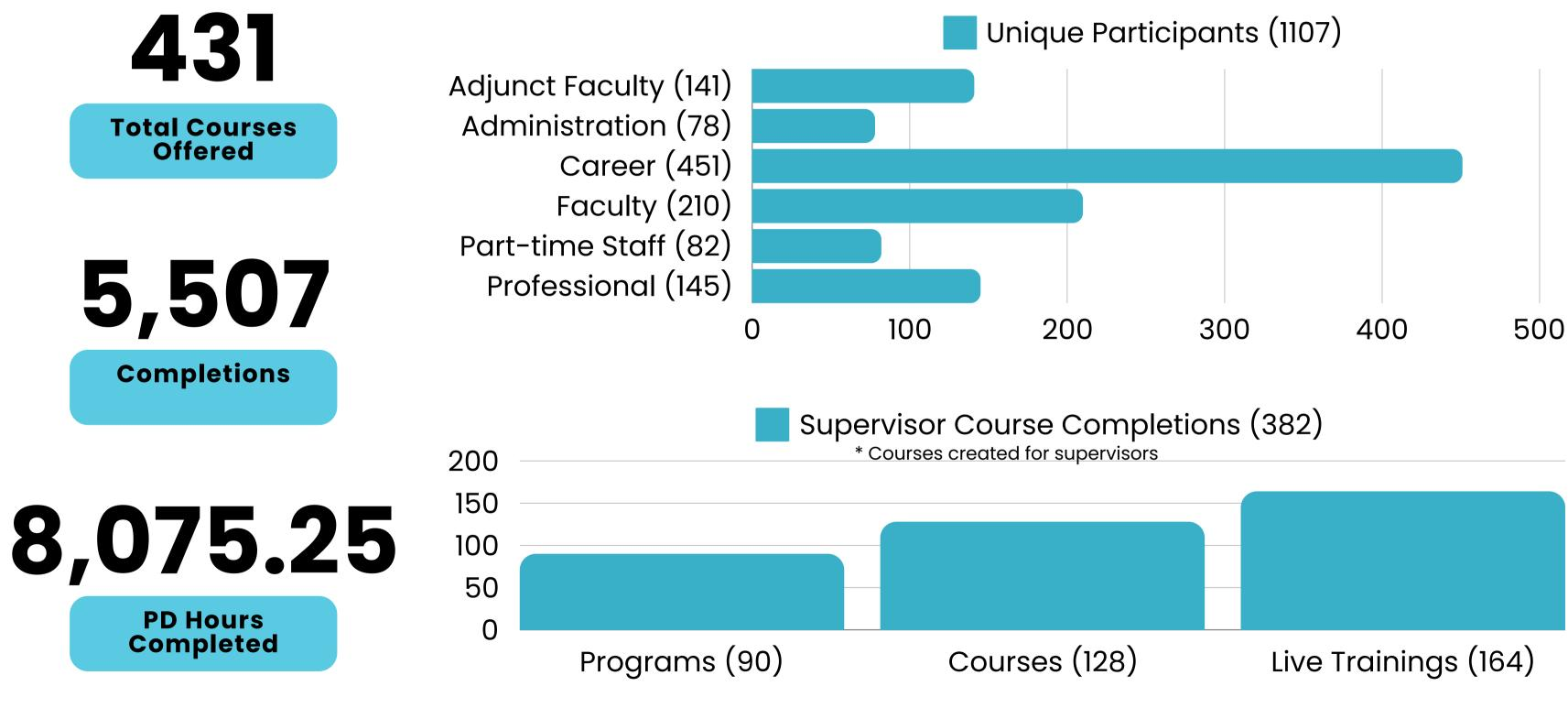
Our aim is to engineer new and exciting ways for all College employees to enhance their career path and personal enrichment through one central access point.

Through competency-based training and professional development, we gain the ability to hone the knowledge and skills necessary to perform assigned duties and responsibilities, while also forwarding the mission, vision, and values of our College.

It is our responsibility to ensure all faculty and staff have the resources necessary to cultivate an environment of growth, optimism, and empathy. Our professional developmental opportunities will continue to expand in the areas of building student rapport, motivating and fostering student engagement, creating a positive classroom environment, and looking at ways all faculty and staff can serve as stewards of our students' success.

About Us

Total Courses Offered



FSCJ Micro-Credentialing

10 0

* Accessibility Ace (39)

Active Learning (2)

Care Pedagogy (4)

* Cyber Specialist (40)

* Design Doyen (40)

Humanizing the Syllabus (4)

Institutional Student Services (3)

Lean Six Sigma White Belt (3)

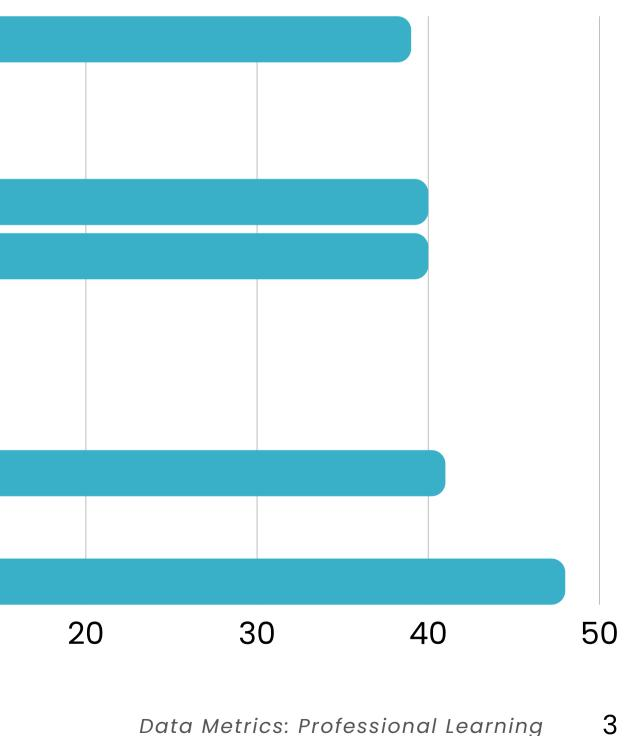
* Syllabus Specialist (41)

Using Data to Improve Teaching (4)

* Welcoming Whiz (48)

* Part of QueST

228 **Micro-Credentials Earnned**



FSCJ Certification Program Graduates

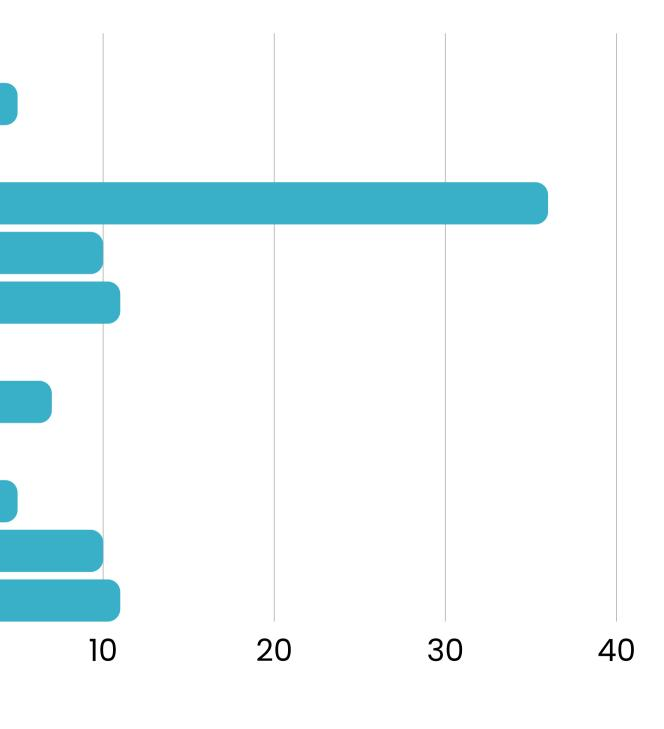
Active Learning (1) Culturally Responsive Pedagogy (5) Distinguished Honors Faculty (2) * e-Learning Expert (36) Leadership Academy (10) Leading From Where You Are (11) Managing At FSCJ (2) New Faculty Institute 1 (7) New Faculty Institute 2 (3) Six Sigma Black Belt (5) Six Sigma Green Belt (10) Student Success (11)

93 Certificates

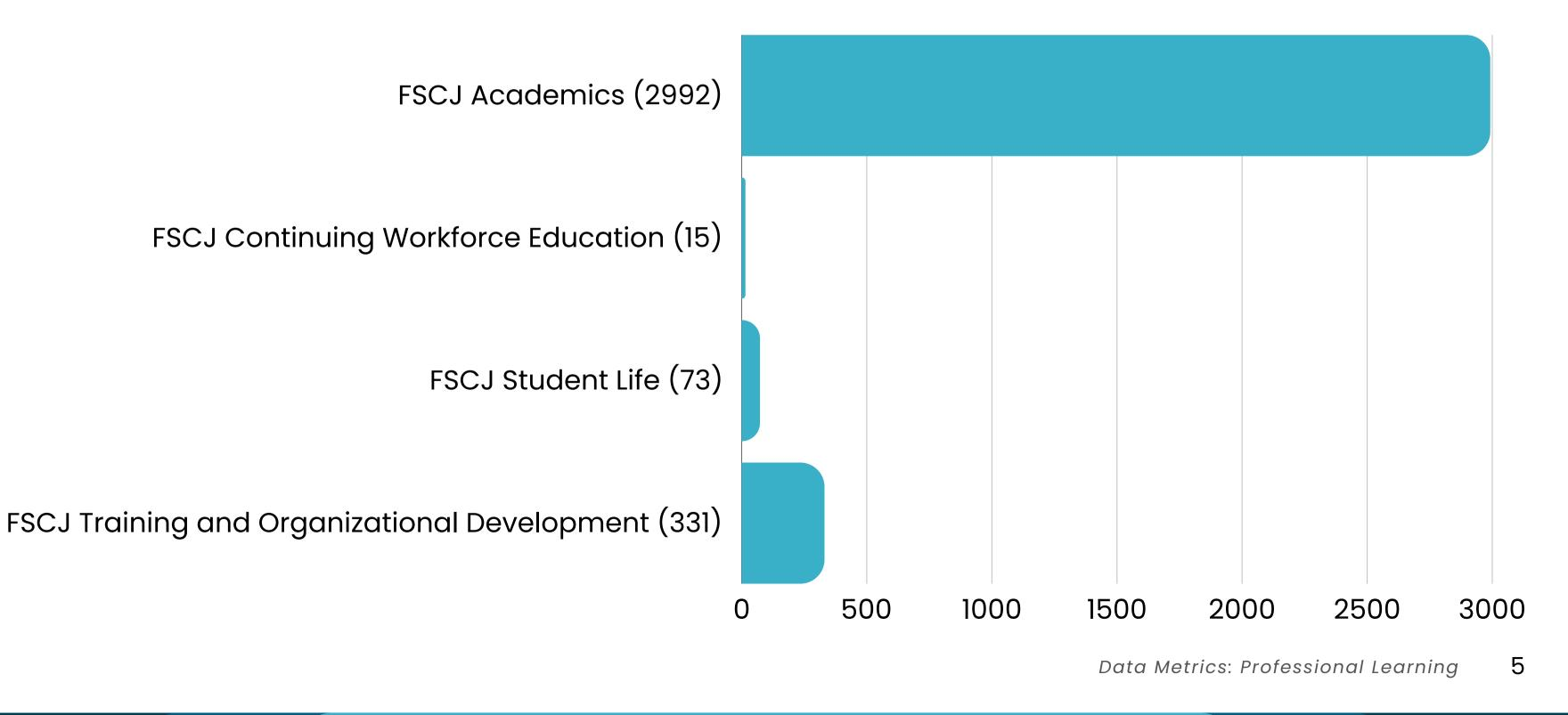
Certificates Earned

0

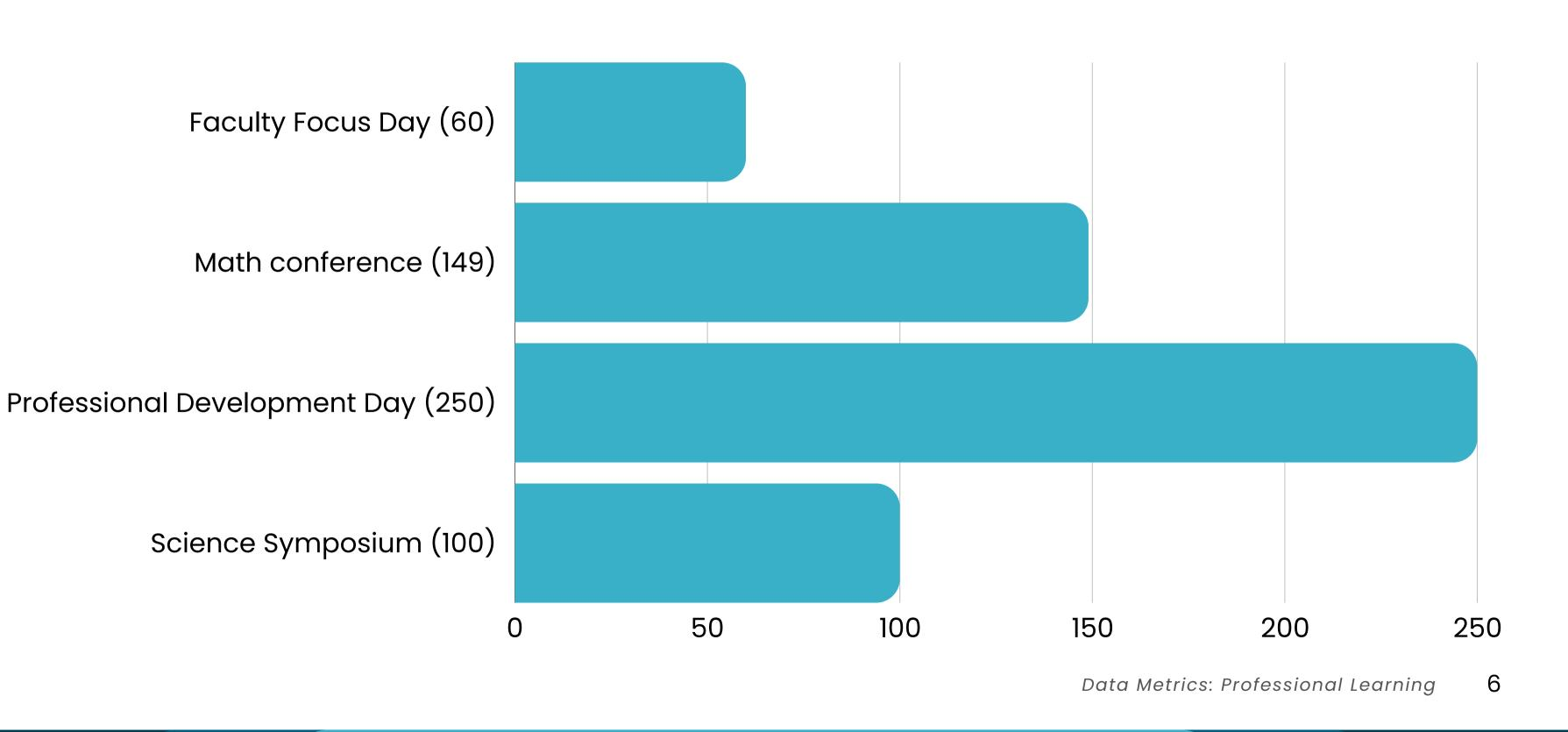
* Part of QueST



Total Badges Issued by the Center 4 Credentialing Excellence



Event participation



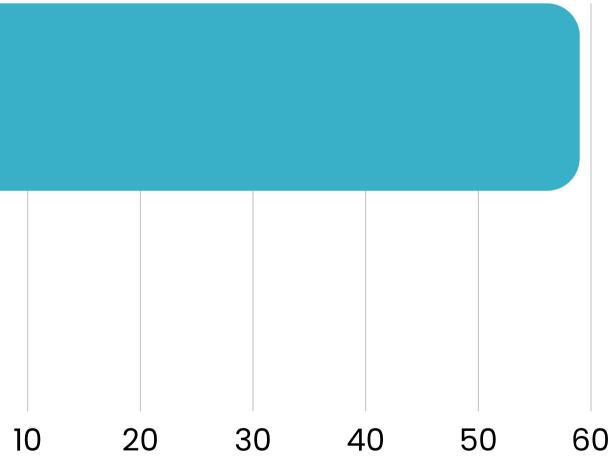
Faculty Travel through the Academy 64 Professional Development Face-to-Face (59)



Virtual Conferences (5)

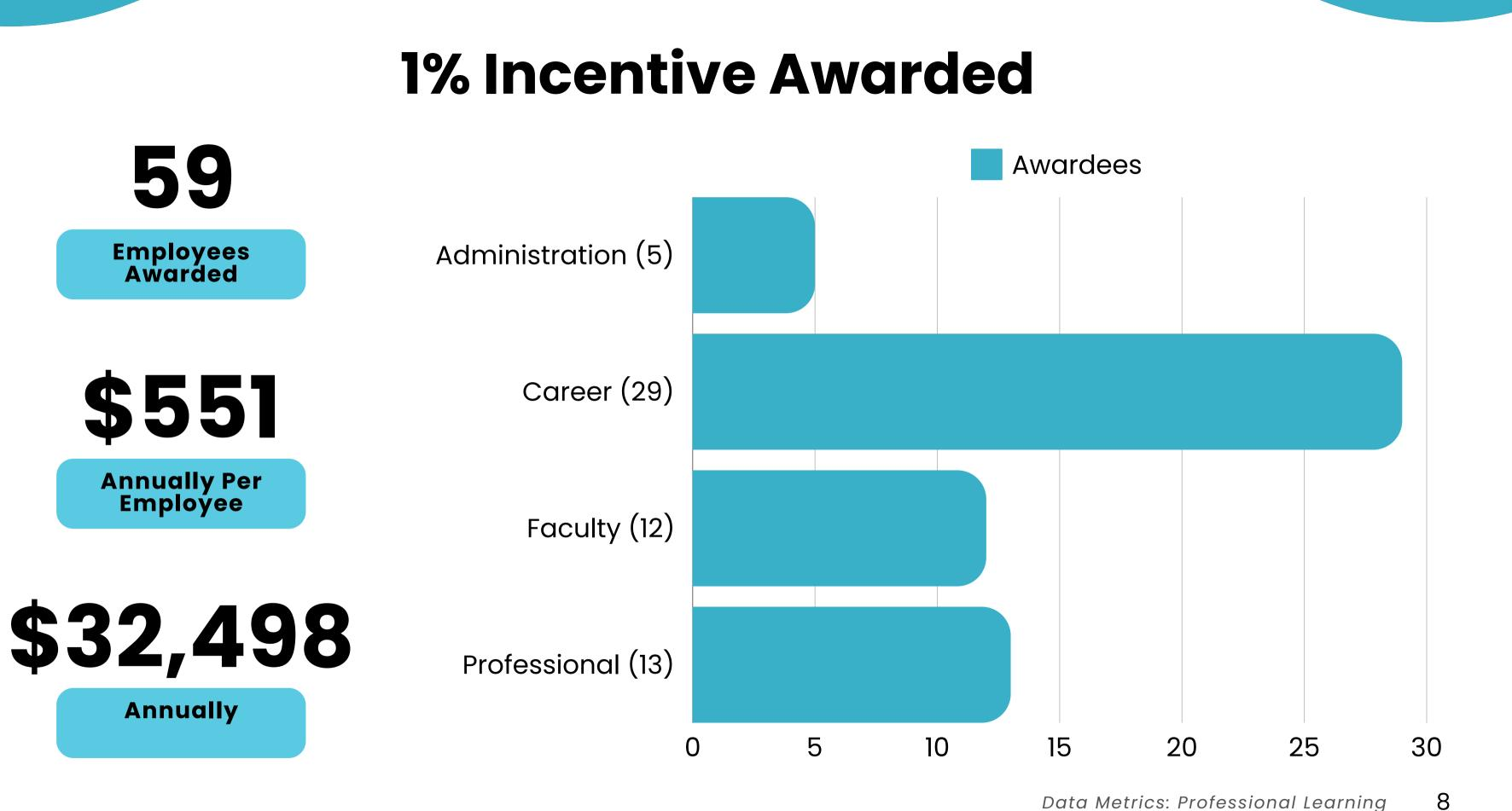
\$76,387.45


Actual Used 0



Data Metrics: Professional Learning

7





TOD Website Traffic *

User Count

Between April 28, 2024 to June 30, 2024 *, the website reached **1,232 unique users** of the website contents

Top Campaigns

Within this time frame, the website's top promotional campaigns for acquiring traffic were by:

- 1. Organic web searches
- 2. Direct web links
- 3. Referral website traffic

Active User Trends

A sample of the website's user activity on the last month of the 2023-2024 fiscal year (June):

- Last 30 days yielded **582** unique users
- Last 7 days yielded **160** unique users
- Last day (June 30) yielded **12** unique users

* The Site's analytics, aggregated by Google Analytics (GA), was paused by GA on March 2023 to May 2024 -- for when "Google Analytics Universal Property" transitioned to the new "Google Analytics 4" measurement solution (GA originally slated completion by July 1, 2024: <u>Reference Link</u>)

Highest Trafficked Page

The highest trafficked page was the **Campus Solutions** page



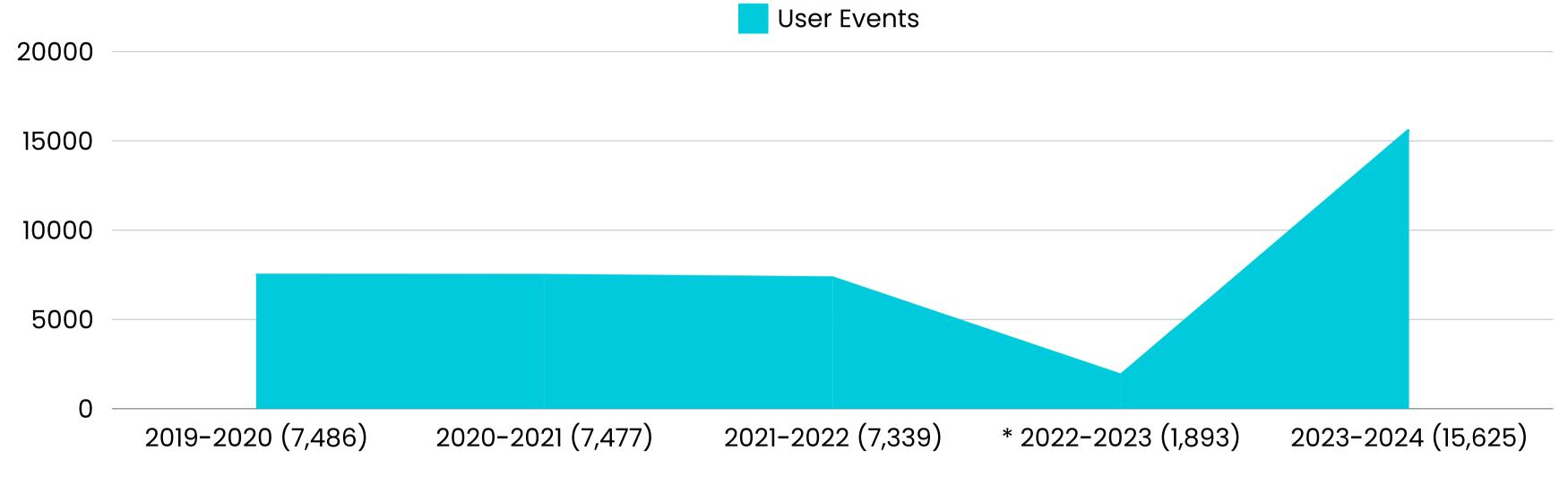
3rd Highest Trafficked Page

The 3rd highest trafficked page was the **Data Metrics** page

TOD Website Traffic *

Visit Comparison

A 5-year comparison sampling user engagement (I.e., Events) within the months of May through June:



* The Site's analytics, aggregated by Google Analytics (GA), was paused by GA on March 2023 to May 2024 -- for when "Google Analytics Universal Property" transitioned to the new "Google Analytics 4" measurement solution (GA originally slated completion by July 1, 2024: <u>Reference Link</u>)

Contact Us

We'd love to hear from you! Your insights help us enhance your experience and ensure that we're providing the information you're looking for.







Thank You

for supporting student success and the community of Jacksonville



