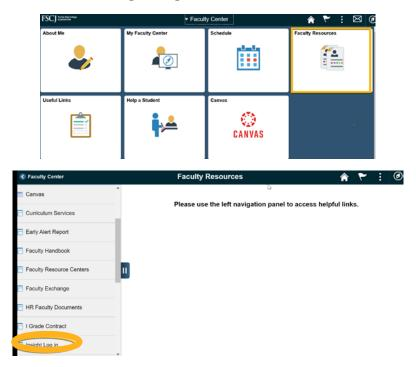


Insight

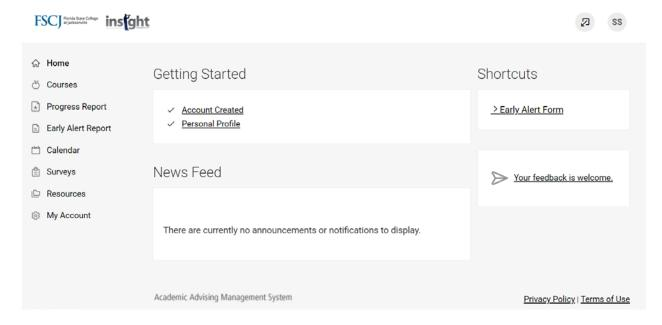
Overview of Faculty Account

Overview of **Insight for Faculty**

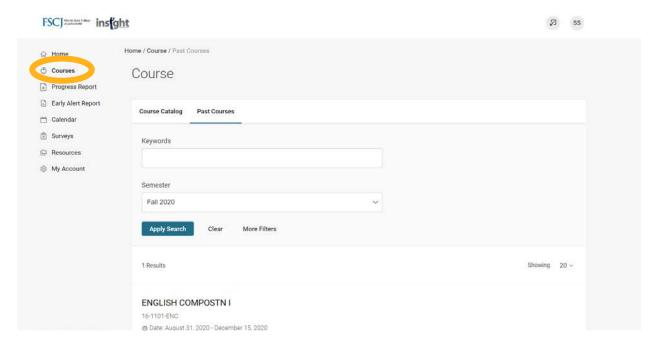
Log into your Insight account using your FSCJ log in information. You will access your Insight account through the Faculty Center in myFSCJ. Click on the **Faculty Resources tile** and then scroll down to **Insight Log in**.



From your home screen, you will see your left hand navigation options (**Courses, Progress Report, Early Alert Report, Calendar, Surveys, Resources, etc.**)

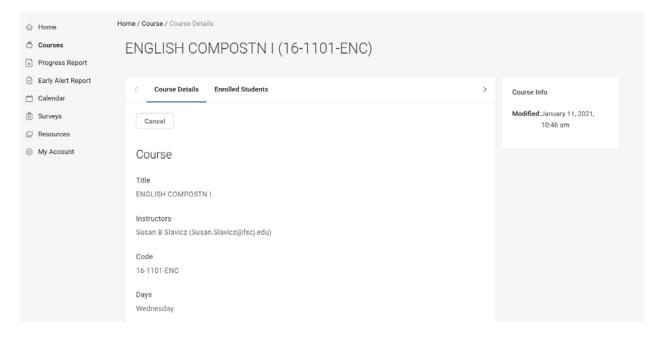


Courses



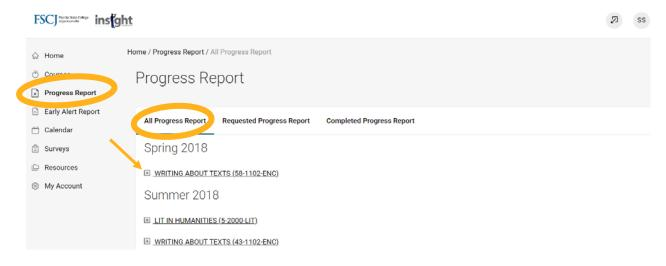
When you click on Courses, you can review your current and past courses.

When selecting a specific course, you will be able to view course details imported from PeopleSoft and view enrolled students.



Progress Reports

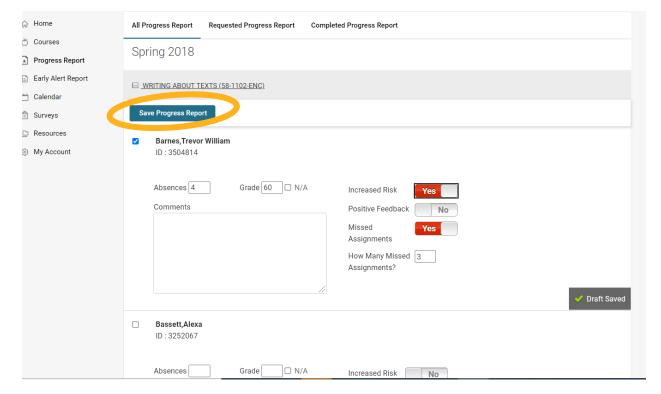
Progress Reports help identify students early who may be struggling in the course for additional outreach. You will be able to create a progress report for a single student or your entire section. You will be able to provide information about absences, missed assignments, current grade, any positive feedback or increased risk.



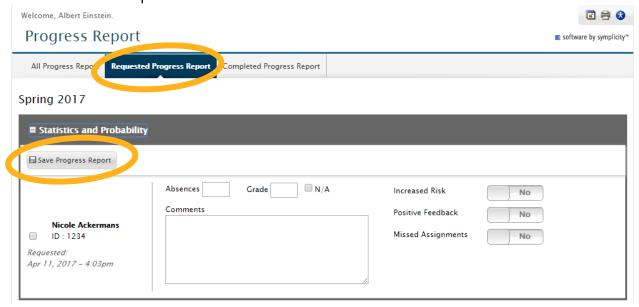
Single Student:



Class Section:

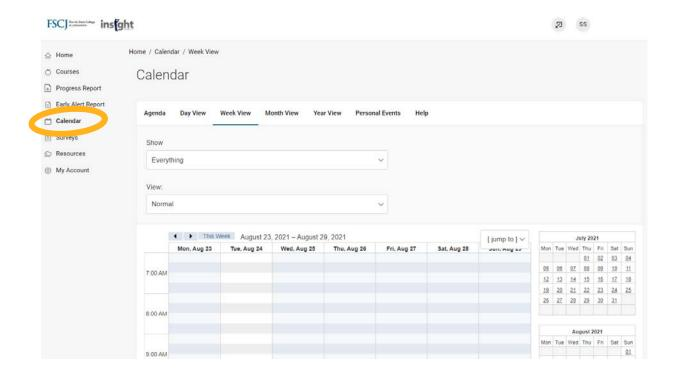


In the sub-tab, you will also see any progress reports that have been requested by a staff member for specific students.



Calendar

The calendar feature allows you to add items just as classes, college wide events, office hours, etc.



Resources

Under the resources tab, you will find items for your use. These currently include information about Academic Success Coaching, Standards of Academic Progress, and videos related to success in the classroom. This is only the beginning of what can be offered in this section. Please let us know what you would like to see!

